
Selecting and planting roses

A. William Nelson, Curtis E. Swift¹

COLORADO STATE UNIVERSITY COOPERATIVE EXTENSION

no. 7.404



Quick Facts

Select a site in full sun with well-drained soil, free of competing tree and other shrub roots.

Select recommended plants from a reputable nursery or mail order catalog and plant properly in good or improved soil.

Plant in early spring and protect by covering the entire plant with loose loamy moist soil until the root system starts to function.

Use care to see that bare-root and packed roses are not allowed to dry out before and after planting.

Roses are successfully grown in most communities in Colorado. Colorado roses exhibit some of the most vivid colors seen anywhere in the country.

The American Rose Society lists 48 different classifications for roses, but roses in Colorado can generally be said to fall into one of the following types: hybrid tea, miniature, floribunda, grandiflora, climber, polyantha and shrub.

The hybrid tea, originally a cross between a tea rose and a hybrid perpetual is the most popular garden rose. Generally they produce large blooms on long stems and are preferred for exhibition and cut flowers. Miniatures are naturally dwarf roses and are rapidly gaining in popularity. They are a good choice for potted indoor culture. Because of their hardiness, most are also excellent for outdoor use.

The first floribunda was produced from a cross between a hybrid tea and a polyantha and usually has more, but smaller blooms than their parents. They are somewhat hardier than grandifloras and hybrid teas. The original grandiflora was produced from a cross between a hybrid tea

and a floribunda. This plant is similar in size to the hybrid tea, but they usually have more but slightly smaller blossoms.

The climbing hybrid teas and climbing grandifloras are not recommended for most areas of Colorado because most will bloom only on previous years growth. During severe winters, the previous year's growth on these climbers is damaged by cold temperatures and dessication. This results in little or no bloom or blooms of poor quality the following season. There are however, a number of repeat blooming large flowered climbers (LCL) that do well in our climate. Most of these climbers will bloom on current year growth (new wood) and have the added advantage of repeat flowering.

The term shrub rose is used very loosely here to cover roses not previously mentioned. Some of the hardiest of all roses can be found in this group. Coupled with beauty and perfume and history, the shrub rose can be a very satisfactory part of the landscape.

Selecting Plants

Roses are sold through mail order nurseries, local garden and nursery outlets and retail department and grocery stores. Generally mail order nurseries handle bare-root dormant roses. Local nurseries usually handle potted roses. Department and grocery stores may offer packaged, potted roses or both.

Most experienced rose growers prefer the bare-root dormant plant from a reputable nursery. Potted roses are a viable choice only when the nursery has used good culture in the potting and care of the plants. If a packaged rose is purchased, it should be obtained before the plant has had a chance to dry out and deteriorate on the shelf.

¹A. William Nelson, Rocky Mountain district director for the American Rose Society and CSU Cooperative Extension Master gardener; Curtis E. Swift, CSU Cooperative Extension horticulture agent, Tri River Area, Grand Junction; drawings by Diane Kenny (revised 8/86)

issued in furtherance of Cooperative Extension work, Acts of May 8 and June 30, 1914, in cooperation with the U.S. Department of Agriculture, Kenneth R. Bolen, Director of Cooperative Extension, Colorado State University. Cooperative Extension programs are available to all without discrimination.

To simplify technical terminology, trade names of products and equipment occasionally will be used. No endorsement of products named is intended nor is criticism implied of products not mentioned.

Site Selection

The location of roses is important and a good choice would be an area that gets full sun and good air circulation. In areas where there is a problem with winds, some precaution against exposing the roses to the prevailing wind may be desirable. A good second choice would be a location that gets full sun during the early morning hours. This site might be on the east side of buildings or an area that is shaded by trees in the afternoon. Locate the plants so that they will receive a minimum of five to six hours of sunshine. The early sunshine will dry off the plants and help prevent diseases. When choosing a location, try to avoid a spot where the roses would have to compete with tree or shrub roots for water and nutrients. Good drainage could be a factor in site selection.

Planting

If selecting bare-root roses, spring planting is preferred over fall. A good planting time is six to seven weeks before the last killing spring frost.

Rose beds or planting holes should be prepared prior to receiving the roses. If bare-root and packaged plants appear dry when they are received, put them in a bucket or other container of water to soak overnight. Do not leave them in water for more than 24 hours. If planting in a previously prepared bed, dig the hole so it will accommodate the root system, usually about 18 inches in diameter and 12 inches deep. If the roses are to be planted in soil that has not been prepared in advance, the hole should be dug at least 18 inches in diameter and 12 inches deep. If the soil is compacted or needs improving, the planting hole may be dug as large as 36 inches in diameter and 18 inches deep. If the subsoil in the bottom of the planting hole or rose bed is heavy clay, it may be desirable to replace a portion of this subsoil with a good grade of peat moss or compost. The peatmoss or compost (equal in volume to 1/3 to 1/2 of the kept soil) should be thoroughly mixed with the good soil. (See Figure 1.)

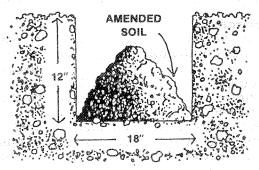


Figure 1: PREVIOUSLY PREPARED BED.

The plants should never be allowed to dry out. They may be kept in a bucket of water while the hole is being prepared. When the hole is ready, prepare the plant by pruning any damaged or

broken roots. Excessively long roots may be shortened, but leave 8 to 10 inches of healthy root if possible.

While planting, support the plant so that the bud union will be at or slightly below ground level. Do not pack the soil in around the roots; firm with your hands or let water from the hose settle the soil. It is important to water deeply at this time without puddling the soil as this tends to separate the soil components. (See Figure 2.)

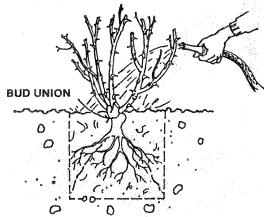


Figure 2

Since the plant was probably topped by machine, with no consideration for proper pruning, the canes should be pruned at this time. The pruning cuts should be made at a 30 to 45 degree slant, ½ inch above a bud eye, leaving about 6 to 8 inches of the cane. In order to keep the center of the plant open for better air circulation and light penetation, these cuts should usually be made to an outward facing bud eye. (See Figure 3.)

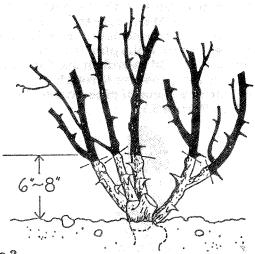


Figure 3

Next, cover the entire plant with loose, loamy, moist soil. This will keep the canes from drying out while a root system is being established and will protect the plant from possible frost damage. This cover may be left on from two to seven weeks, depending somewhat on the weather, the plant's progress and the time of planting. Watch the pro-

gress of the plant by exposing the tips of the canes. Care must be taken when removing the soil from around the canes to avoid damage to the new tender growth. Water from a garden hose may be the best way to remove this cover. Preventing the canes from drying out is probably the most important step to take when planting a bare-root rose in Colorado because of the dry climate (low humidity). (See Figure 4.)

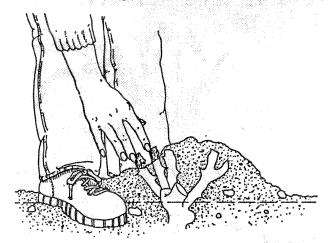


Figure 4

Potted roses can be planted during the growing season, anytime after the last killing frost. If planting late in the season, the plant should have time to become well established in it's new location before the first killing frost of the fall season. The planting hole is prepared much the same as for bare-root roses, with the depth determined by the height of the bud union from the bottom of the container. Carefully remove the plant from the container, placing it in the hole without disturbing the root ball. Make sure the bud union is at or slightly below ground level. Fill in around the root ball with soil. If the plant roots are pot bound, the root ball should be broken up. This can be done by using water pressure through a hose attached soil needle or a piece of pipe attached to a garden hose. (See Figure 5.)



Figure 5: BREAKING UP ROOT BALL, POTTED PLANT.

Some Recommended Varieties

The following is a list of popular rose varieties known to do well in Colorado. Varieties marked with an asterisk (*) may need extra winter protection, but are listed because of other outstanding qualities.

standing qualities.	. Was a second
Hybrid Teas	
Chicago Peace	المستدالية والمراسد
Cnicago reace	pink biend
"Color Magie	pink biend
*Color Magic	rea biena
Electron	deep pink
First Prize	pink blend
*Fragrant Cloud	orange red
Honor	white
Miss All American Beauty	
Mister Lincoln	dark red
Olympiad	
Paradise	
Peace	
Pristine	white
Seashell	
Tiffany	pink blend
and white savenas and second and satisfication	
Grandifloras	y and the
Aquarius	
Arizona	
Gold Medal	
Pink Parfait	pink blend
Queen Elizabeth	
Scarlet Knight	
Sundowner	apricot blend
Cullus Walls	upilout blond
 1. 1. Sept. 1. Sept. Application of the control of th	
Floribundas	
	mauve
Angel Face	mauve
Angel Face Europeana	dark red
Europeana First Edition	dark red orange blend
Europeana First Edition *French Lace	mauve dark red orange blend white
Angel Face Europeana First Edition *French Lace Gene Boerner	dark red orange blend white medium pink
Angel Face Europeana First Edition *French Lace Gene Boerner Iceberg	dark red dark red white medium pink white
Angel Face Europeana First Edition *French Lace Gene Boerner Iceberg Ivory Fashion	dark red dark red orange blend white medium pink white white
Angel Face Europeana First Edition *French Lace Gene Boerner Iceberg Ivory Fashion Marina	dark red dark red dark red white medium pink white white orange blend
Angel Face Europeana First Edition *French Lace Gene Boerner Iceberg Ivory Fashion Marina Sarabande	dark red dark red orange blend white medium pink white orange blend orange red
Angel Face Europeana First Edition *French Lace Gene Boerner Iceberg Ivory Fashion Marina Sarabande Sunsprite	dark red dark red orange blend white medium pink white orange blend orange red
Angel Face Europeana First Edition *French Lace Gene Boerner Iceberg Ivory Fashion Marina Sarabande Sunsprite Miniatures	dark red dark red orange blend white medium pink white white orange blend orange red deep yellow
Angel Face Europeana First Edition *French Lace Gene Boerner Iceberg Ivory Fashion Marina Sarabande Sunsprite Miniatures	dark red dark red orange blend white medium pink white white orange blend orange red deep yellow
Angel Face Europeana First Edition *French Lace Gene Boerner Iceberg Ivory Fashion Marina Sarabande Sunsprite Miniatures Beauty Secret	dark red dark red orange blend white medium pink white white orange blend orange red deep yellow medium red
Angel Face Europeana First Edition *French Lace Gene Boerner Iceberg Ivory Fashion Marina Sarabande Sunsprite Miniatures Beauty Secret Chattem Centennial	dark red dark red orange blend white medium pink white orange blend orange red deep yellow medium red orange red
Angel Face Europeana First Edition *French Lace Gene Boerner Iceberg Ivory Fashion Marina Sarabande Sunsprite Miniatures Beauty Secret Chattem Centennial Cup Cake	dark red dark red dark red dark red dark red delighter white white delighter dark red delighter white delighter delighter delighter delighter delighter delighter dark red delighter delig
Angel Face Europeana First Edition *French Lace Gene Boerner Iceberg Ivory Fashion Marina Sarabande Sunsprite Miniatures Beauty Secret Chattem Centennial Cup Cake Dreamglo	dark red dark red dark red orange blend white medium pink white orange blend orange red deep yellow medium red orange red medium pink red blend
Angel Face Europeana First Edition *French Lace Gene Boerner Iceberg Ivory Fashion Marina Sarabande Sunsprite Miniatures Beauty Secret Chattem Centennial Cup Cake Dreamglo Gloriglo	dark red dark red orange blend white medium pink white orange blend orange red deep yellow medium red orange red orange red orange red orange red
Angel Face Europeana First Edition *French Lace Gene Boerner Iceberg Ivory Fashion Marina Sarabande Sunsprite Miniatures Beauty Secret Chattem Centennial Cup Cake Dreamglo Gloriglo Green Ice	dark red dark red orange blend white medium pink white white orange blend orange red deep yellow medium red medium pink red blend orange blend
Angel Face Europeana First Edition *French Lace Gene Boerner Iceberg Ivory Fashion Marina Sarabande Sunsprite Miniatures Beauty Secret Chattem Centennial Cup Cake Dreamglo Gloriglo Green Ice Holy Toledo	dark red dark red dark red dark red dark red delighter medium pink white white orange blend deep yellow medium red deep yellow medium pink red blend orange blend delighter medium pink apricot blend
Angel Face Europeana First Edition *French Lace Gene Boerner Iceberg Ivory Fashion Marina Sarabande Sunsprite Miniatures Beauty Secret Chattem Centennial Cup Cake Dreamglo Gloriglo Green Ice Holy Toledo Kathy Robinson	dark red dark red dark red dark red dark red delighter medium pink white white orange blend deep yellow medium red orange red medium pink red blend orange blend delighter medium pink pink hite apricot blend pink blend
Angel Face Europeana First Edition *French Lace Gene Boerner Iceberg Ivory Fashion Marina Sarabande Sunsprite Miniatures Beauty Secret Chattem Centennial Cup Cake Dreamglo Gloriglo Green Ice Holy Toledo Kathy Robinson Magic Carrousel	dark red dark red dark red dark red dark red delend white medium pink white delend deep yellow medium red deep yellow medium pink deep yellow medium pink deep delend
Angel Face Europeana First Edition *French Lace Gene Boerner Iceberg Ivory Fashion Marina Sarabande Sunsprite Miniatures Beauty Secret Chattem Centennial Cup Cake Dreamglo Gloriglo Green Ice Holy Toledo Kathy Robinson Magic Carrousel	dark red dark red dark red dark red dark red delend white medium pink white delend deep yellow medium red deep yellow medium pink deep yellow medium pink deep delend
Angel Face Europeana First Edition *French Lace Gene Boerner Iceberg Ivory Fashion Marina Sarabande Sunsprite Miniatures Beauty Secret Chattem Centennial Cup Cake Dreamglo Gloriglo Green Ice Holy Toledo Kathy Robinson Magic Carrousel Minnie Pearl Party Girl	dark red dark red dark red dark red dark red dend white medium pink white deep yellow medium red deep yellow medium pink red blend dep dend dep dend dend dend dend dend dend dend dend
Europeana First Edition *French Lace Gene Boerner Iceberg Ivory Fashion Marina Sarabande Sunsprite Miniatures Beauty Secret Chattem Centennial Cup Cake Dreamglo Gloriglo Green Ice Holy Toledo Kathy Robinson Magic Carrousel Minnie Pearl Party Girl Rise'n Shine	dark red dark red dark red dark red dark red dark red den den delend deep yellow deep yellow medium red deep yellow medium pink red blend dep dend dep dend dep dend den dend den dend den dend den dend
Angel Face Europeana First Edition *French Lace Gene Boerner Iceberg Ivory Fashion Marina Sarabande Sunsprite Miniatures Beauty Secret Chattem Centennial Cup Cake Dreamglo Gloriglo Green Ice Holy Toledo Kathy Robinson Magic Carrousel Minnie Pearl Party Girl	dark red dark red dark red dark red dark red dark red den white medium pink white deep white deep yellow medium red deep yellow medium pink red blend dep deep de

Snow Bride white

Starina orange red

Climbing Miniatures	
Candy Cane red blend	
Hi Ho deep pink	
Jeanne Lajoie medium pink	
Climbers, repeat blooming, large flowered	
Altissimo medium red	ų,
America orange red	
Blaze medium red	
Don Juan dark red	
Dortmund medium red	
Galway Bay medium pink	
Golden Showers medium yellow	
Handel red blend	

Joseph's Coat				. red b	lend
Shrub roses		\$* '' '			
Austrian Copper				. red b	lend
Frau Dagmar Ha	rtopp		m	edium r	oink
Golden Wings	· · · · · · · · · · · · · · · · · · ·	inania. Alama alamaka	med	ium yel	low
Golden Wings Hanseat		••••••	m	edium r	oink
Harrison's Yellov	w		(leep yel	low
Madame Hardy .					
Rose de Rescht.					
Polyanthas) Janua		
The Fairy				. light _l	oink
especial entre is				t High	